Set WITTITAS COLLET

Kittitas County Public Hospital District No. 2 BOARD OF COMMISSIONERS' MEETING

June 21, 2021

6:30 p.m.

Hybrid Meeting (In person attendance limited to invitees: Commissioners (5) and Administrative Staff (5) at FM-C and call in option for public)

Toll-Free Number: 877-853-5257 US Meeting ID: 258 476 6248 Passcode: 12345

AGENDA

I.	Introductions	
II.	Approval of Agenda	(1)
III.	Approval of Minutes	
	a. May 17, 2020* (Regular Meeting)	(2-3)
IV.	Public Comments/Announcements/Correspondence	
V.	Reports:	
	a. Operations Report (G. Scherer)	(4-6)
	b. Superintendent's Report (J. Petersen)	(7-9)
	c. Ancillary Report (R. Holden)	(10)
	d. Finance Report, Approval of Expenses* (S. Olander)	(11-22)
	e. Station 99 Updates (R. Kaiser/R. Urlacher)	(23)
VI.	Old Business	
VII.	New Business	
	a. Next Meeting Date: July 19, 2021	
VIII.	Executive Session	
	a. Recess into Executive Session, Personnel – RCW 42.30.110 (g)(i)	
	b. Convene to Open Session	
IX.	Adjournment	

Note: Upcoming Agenda Items

• Urgent Care/FMCE Quarterly Report



Kittitas County Public Hospital District #2 BOARD MEETING MINUTES

Meeting Date: Monday: May 17, 2021

Minutes of: Regular Meeting of the Board of Commissioners

Meeting Place: KVH Family Medicine Clinic, Cle Elum, WA

Minutes Submitted By: Scott Olander, Treasurer

Call to Order:

Regular Meeting: Call to order made by Commissioner Rogalski at 6:30 p.m.

Introductions:

Commissioners: Kevin Nicholson, Hartwig Vatheuer, Carrie Youngblood, Floyd Rogalski and Fred Benjamin. Superintendent: Julie Petersen; Treasurer: Scott Olander; EMS

Manager: Geoff Scherer and Facilities: Ron Urlacher

Approval of Agenda:

Action: A motion to approve the agenda was made by Commissioner Nicholson and seconded by Commissioner Vatheuer. Motion carried.

Approval of Minutes:

Action: A motion to approve the minutes of the April 19, 2021 Regular Meeting was made by Commissioner Vatheuer and seconded by Commissioner Benjamin. Motion carried.

<u>Public Comments/Announcements/Correspondence:</u>

None.

Operations Report:

The Commissioners reviewed the written operations report and operating statistics for April 2021. There were 56 transports in April, 11 transports below budget. Geoff is working on a contract with the former District 7 mechanic. The mechanic has insurance and L & I coverage. This is an excellent mechanic who is certified to work on ambulances. Geoff would like to add this individual to the small works roster and contract with him to work on Medic One's ambulances. Geoff plans to staff an additional medic over the Memorial Day Holiday weekend. District staff will help vaccinate children at the schools on May 20th. KCHN would like to contract with medic One to be part of an upper County Care Coordination work group.

1

2

Superintendent's Report:

The Commissioners reviewed the written superintendent's report. In addition to the superintendent's report, Julie advised that District 1 staff are continuing to help with County vaccination efforts. Much of the current vaccination work is focused on younger individuals and children. Lastly, Julie reported that the hospital has been very full in May. Three of the hospital's patients are Covid-19 positive. The positive Covid-19 patients the hospital is seeing have not been vaccinated.

Ancillary Report:

The Commissioners reviewed the written ancillary report.

Finance Report:

The financial statements for April 2021 were reviewed by the Commissioners. The review included a review of actual versus budgeted revenue and expense variances. April transports of 56 were below budget by 11 transports. The budget variance in transports caused the negative revenue variance of \$32,688. YTD transports of 250 are 16 transports below the YTD transport budget. April contractual adjustments were below budget by \$47,511 and \$63,852 below budget YTD due to a cost report settlement. April expenses exceeded budget by \$945. Professional fees were over budget for the month due partial payment of the annual audit fees. Travel and education were over budget for the month due to fees paid to Central Washington University for EMT Medic training. YTD total expenses are \$41,096 below budget. Medic One reported a positive Net Income of \$19,579 for April compared to budgeted Net Income of \$4,268; a positive variance of \$15,311. YTD Net Income is \$57,702 compared to the budget of \$12,264; a positive variance of \$45,438.

Action: A motion to approve the checks for April was made by Commissioner Vatheuer and seconded by Commissioner Nicholson. Motion carried.

Ambulance Station:

Ron advised that concrete is scheduled to be poured on 5/18/2021. In addition, Ron advised that the boundary line issue with the city has been resolved. So far there has been no complaints about dust from the construction site. The estimated completion date of October 20, 2021 is unchanged.

Executive Session:

There was no executive session.

Announcements:

The next regular meeting date: June 21, 2021 at KVH Family Medicine, Cle Elum.

There being no further business following the executive session the regular meeting was adjourned at 7:16 pm by Commissioner Rogalski.

Operation's Manager Report – May 2021

	May	May
	2021	2020
Calls for Service	122	79
Patient Count	97	79
Patient Transports	67	56
Patient Refusals	17	10
Year to Date Transports	315	275
Station #73 Transports	27	
Station # 99 Transports	40	
Passed Calls	1	

PERSONNEL

I have been using Carol, a part-time EMT's for filling in on the Covid Vaccine clinic. She has done 108 hours for the month of May. We had no probationary medic hours for the month. I have lost one of my per-diem Medics to Whidbey Island Fire Department and I lost an per-diem EMT to Medic School.

APPARATUS

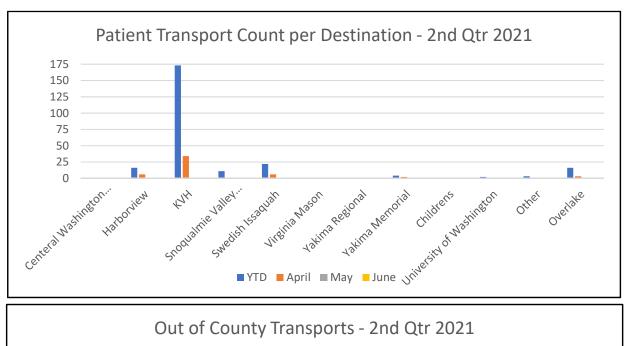
All apparatus has been working well. All 4 units were in service over Memorial Day Weekend. One out at the Horse Park, and 3 in town or at KVH. Braun has been unable to procure a 2021 Dodge RAM chassis and will be looking for a 2022, this will put the build out about one month more. They can not say at this time if there will be cost increase.

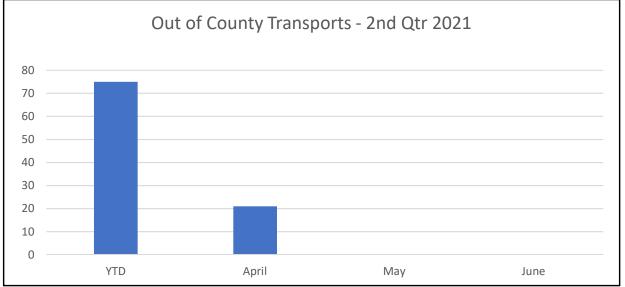
Year	Unit	Beg ODO	End ODO	Miles	Location	Comments
2019	M8	28,931	32,479	3,548	Station 99	1st Out
2018	M7	66,399	69,767	3,368	Station 73	1 st Out
2016	M6	116,971	117,314	348	Station 73	Backup
2016	M5	135,280	136,410	1,130	Station 99	Backup
Total Miles				8,394		

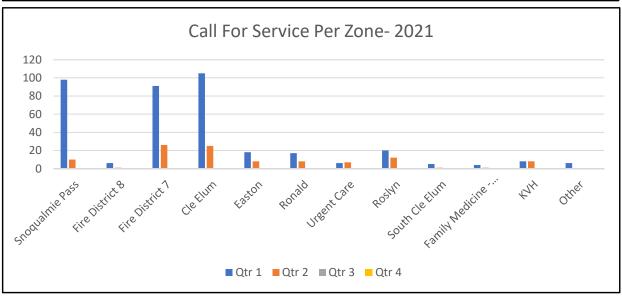
MISCELLANES

- The agency had 27 calls for service, 3 over lapping calls and 18 transports for Memorial Day Weekend, with the addition of a single resource medic unit. We helped with 4 transports out of KVH.
- KCHN would like to have Medic One help as a contractor for one of their grants helping with their Care Coordination Work Group.
- The EMS office would like to know what the cost/month the lease of 505 Power Street so they can get their budget into the county.
- May Level Zero Hours 4.5
- Overlapping calls

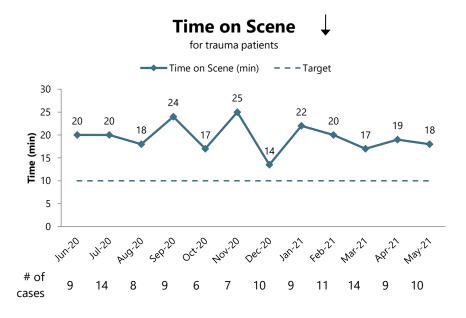
	Jan	Feb	Mar	Apr	May	Jun	Jul	Aug	Sept	Oct	Nov	Dec
Percent	29.9%	41.7%	24.8%	12.4%	20.5%							
Calls	44	50	29	12	25							

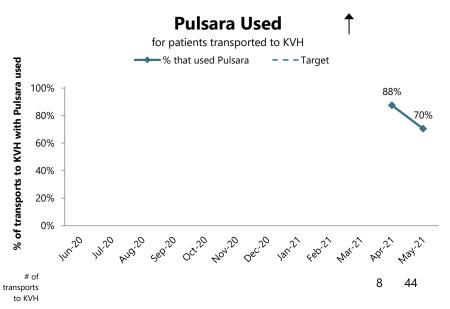






Kittitas County Public Hospital District No. 2 Quality Metrics







SUPERINTENDENT'S REPORT – Julie Petersen June 2021

COVID-19 and Vaccine Related News

The Kittitas County Commissioners have voted to rescind the county wide emergency declaration. The state of emergency will end effective June 21, 2021. The incident Management Team will be standing down and operations will be returned the KC Public Health Department.

At this time KVH will continue to provide testing at the two Cle Elum locations as well as on the KVH campus. Vaccines are now available at a number of retail locations throughout the county. KVH will provide scheduled group vaccine clinics at the hospital and we will also be coordinating with KCPHD to provide pop up clinics as necessary.

Save the Date July 12th

The Board of Commissioners of HD 1 are meeting in Chelan at the end of June to prepare the final draft of the KVH 2021 – 2023 Strategic Plan. We thought that this would be the perfect time to update our strategic partners (HD 2 and the Foundation) and get reac uainted. We have also asked the Patient Family Advisory Council to join us. The gathering is planned for Gard Vintners in Ellensburg on July 12th from 5-8pm.

Save the date August 12th

The KVH Foundation is planning a fundraiser August 12th, their first in almost two years. Please see the attached invitation.

Changes to Hospital Medicine Program at KVH

Hospitalists are the physicians who care for you when you are admitted to the hospital. Historically this was your primary care physician but in recent years more hospitals are staffing these Hospital Medicine positions. Staffing this program at KVH, and in many rural hospitals, is difficult. For years, KVH has cobbled together coverage including full and part time hospitalists, locums and clinic physicians. This has represented an Achilles heel for KVH in a mission critical service.

KVH has engaged Rural Physicians Group (RPG) to staff our Hospital Medicine program. RPG is in 50 locations providing these services exclusively to rural facilities including four in Washington. This transition will occur in early September. This change is designed to provide stability and some bench strength to the Hospital Medicine program but it represents change and change can be disruptive. Please feel free to reach out to me if you have or are hearing uestions in your communities.

Executive Session

I have invited (oom) Brad Berg, the District's attorney to the Commission's Executive session to discuss legal issues.







THE FOUNDATION AT KVH INVITES YOU TO

A CELEBRATION

benefiting Kittitas Valley Healthcare

AUGUST 12, 2021 | 5:30PM TO 9:30PM

THE CATTLE BARN

980 BURKE ROAD, CLE ELUM

All proceeds from this year's Fund-A-Need benefit diagnostic testing equipment for cardiac care.

Schedule:

Thursday, August 12

5:30 pm Social Hour Reception & Silent Auction

6:30 PM Buffet Dinner

7:30 PM Fund-A-Need Program

<u>Purchase Summer Celebration Tickets</u> here!

Ancillary Services report to Hospital District 2 Board of Commissioners June 2021

Ancillary Service Operation Report:

Covid-19 Vaccination & Testing

The County IMT is ending mass vaccination clinics at the Fairgrounds. They are having pop-up vaccination clinics at various Kittitas County locations. There is a pop-up Covid-19 vaccination clinic at the Cle Elum Farmer's Market on Saturday July 10 and have also been at the Ellensburg Farmers Market and KVFR station. KVH began offering Covid-19 vaccinations in the upstairs conference room on June 21.

KVH has been continuing to see higher numbers of Covid-19 patients in the ED and admitted to the hospital, up to 4 patients on the inpatient unit at one time.

Medic One DOH Lab Survey April 19

The DOH accepted the Corrective Action Plan for Medic One. All deficiencies must be completed by July 15, 2021. KVH lab staff is working with Medic One staff to ensure compliance.

FMC Physical Therapy

The therapy staff are extremely busy with patient evaluations and booked out approximately 6 weeks. Ellensburg PT is also experiencing a surge of patients. I spoke with Craig Pigeon of NW PT on June 14, and he stated he is hopeful his clinic will be up and running by the end of August. He is planning to hire two therapists into his practice, which will be relocated to the old Parlour Car building. He is in the process of remodeling the Bull Durham building and suggested that now is the time to design a remodel for the clinical space, if that is something HD 1 and HD 2 are interested in pursuing.

Supply Shortages

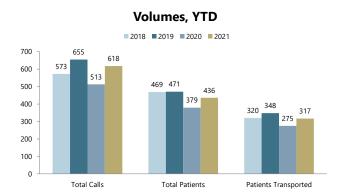
There is a nationwide shortage of blood tubes, in particular the kind used to perform coagulation studies. This shortage is impacting KVH Hospital and Clinics.

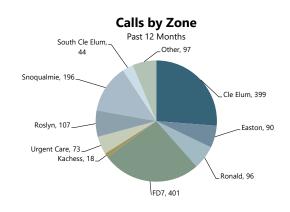
Station 99

Ron Urlacher will attend the Board meeting to give an update on progress and timeline.

Respectfully submitted by Rhonda Holden, MSN, CENP

Kittitas County Public Hospital District No. 2

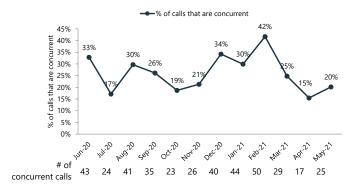




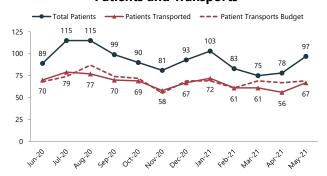
Concurrent Calls, YTD



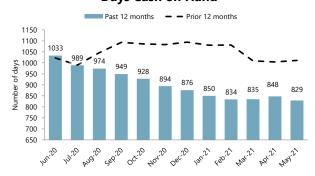
Concurrent Calls



Patients and Transports



Days Cash on Hand



YTD values through end of previous month

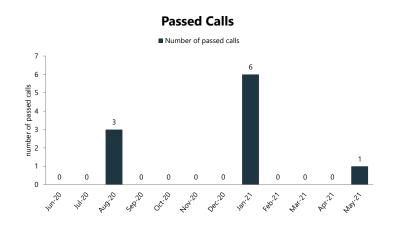
Last updated 6/10/2021

Kittitas County Public Hospital District No. 2

Turnout Time - Dispatch to Enroute

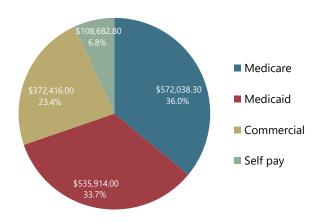
6/1/2020 to 5/31/2021

Apparatus	Responses	Turnout Time
A511 (CEFD)	1	4:57
CEFD Overall	1	4:57
A731 (FD7)	1	0:34
FD7 Overall	1	0:34
M931(HD2)	552	2:19
M932 (HD2)	19	1:18
M991 (HD2)	786	2:08
M992 (HD2)	73	2:06
HD2 Overall	1430	2:12



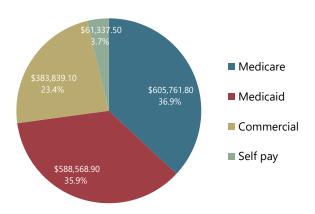
Payor Mix by Charges

1/1/2020 to 12/31/2020



Payor Mix by Charges

1/1/2019 to 12/31/2019



YTD values through end of previous month

Last updated 6/10/2021

Kittitas County Hospital Dist 2 Statement of Revenue and Expense

MEDICAL BILLABLE RUNS	67	69	(2)	317	335	(18)	277
AVERAGE CHARGE PER RUN	1,872	2,197	(325)	2,036	2,204	(168)	1,979
		Current Month			Year to Date		Prior
	Actual	Budget	Variance	Actual	Budget	Variance	YTD
INTEREST INCOME	309	100	209	1,341	500	841	32,013
RENTAL INCOME	23,719	23,719	(0)	118,594	118,593	1	116,195
OTHER OPERATING REVENUE	0	0	0	0	0	0	20,253
AMBULANCE REVENUE	129,857	151,611	(21,754)	649,731	738,495	(88,764)	548,278
TOTAL REVENUE	153,885	175,430	(21,545)	769,666	857,588	(87,923)	716,739
CONTRACTUAL ADJUSTMENTS	49,540	59,447	(9,907)	215,807	289,565	(73,758)	213,387
BAD DEBT	7,597	7,406	` 191 [°]	36,801	36,077	724	27,906
CHARITY CARE	0	305	(305)	599	1,521	(922)	0
DEDUCTIONS FROM REVENUE	57,137	67,158	(10,021)	253,207	327,163	(73,956)	241,293
NET OPERATING REVENUE	96,748	108,272	(11,524)	516,458	530,425	(13,967)	475,447
			4				
SALARIES AND WAGES	98,890	101,925	(3,035)	480,422	496,559	(16,137)	423,042
EMPLOYEE BENEFITS	31,242	33,448	(2,206)	160,977	165,499	(4,521)	147,248
PROFESSIONAL FEES	7,000	1,265	5,735	12,536	6,323	6,213	20,131
SUPPLIES	11,370	11,745	(375)	50,334	58,346	(8,012)	61,609
UTILITIES	2,495	2,652	(157)	12,352	13,263	(911)	11,451
PURCHASED SERVICES	18,898	22,600	(3,702)	104,070	117,796	(13,725)	106,385
CEUCC SUBSIDY EXPENSE	15,935	15,935	(0)	79,673	79,670	3	78,111
DEPRECIATION	25,865	27,430	(1,565)	125,993	137,158	(11,165)	125,733
INSURANCE	3,252	2,517	735	16,303	12,586	3,718	10,473
LICENSES AND TAXES	1,358	1,250	108	6,107	6,250	(143)	4,869
INTEREST EXPENSE	10,809	10,809	0	54,047	54,049	(2)	58,044
TRAVEL AND EDUCATION	7	2,909	(2,902)	9,167	14,551	(5,384)	5,827
OTHER DIRECT EXPENSES	38	817	(779)	4,915	4,088	827	3,754
EXPENSES	227,158	235,302	(8,144)	1,116,898	1,166,138	(49,240)	1,056,677
OPERATING INCOME (LOSS)	(130,410)	(127,030)	(3,380)	(600,439)	(635,712)	35,273	(581,230)
TAX LEVY INCOME	132,421	130,238	2,183	660,151	651,184	8,967	615,388
NON-OPERATING BOND ISSUE CO	0	0	0	0	0	0	0
NET INCOME (LOSS)	2,011	3,208	(1,197)	59,712	15,472	44,240	34,158
DAYS CASH ON HAND	833.0						
AR DAYS	78.6						
CURRENT RATIO	12.20						
COMMITTED CAPITAL FUNDS:							
AMBULANCE GARAGE	4,140,307						
TOTAL COMMITTED FUNDS	4,140,307						
PROJECTS IN PROGRESS	1,165,633						
COMMITTED FUNDS BALANCE	2,974,674						
TW CLARK TOTAL CONTRACT	2,589,000						
TOTAL PAID	611,912						
TW CLARK BALANCE	1,977,088						
DAYS CASH AFTER COMMITTED	184						

Kittitas County Hospital Dist 2 Statement of Revenue and Expense

MEDICAL BILLABLE RUNS 67 69 (2)317 335 (18)277 AVERAGE CHARGE PER RUN 1,872 2,197 (325)2,036 2,204 (168)1,979 **Current Month** Year to Date Prior Actual Variance Actual YTD Budget Budget Variance INTEREST INCOME 0 0 0 0 0 0 0 RENTAL INCOME 0 0 0 0 0 0 0 OTHER OPERATING REVENUE 0 0 0 0 0 1,760 AMBULANCE REVENUE 129,857 151,611 (21,754)649,731 738,495 (88,764)548,278 TOTAL REVENUE 129,857 151,611 (21,754)649,731 738,495 (88,764)550,038 CONTRACTUAL ADJUSTMENTS 49,540 59,447 (9,907)215,807 289,565 (73,758)213,387 **BAD DEBT** 7,597 7,406 191 36,801 36,077 724 27,906 **CHARITY CARE** 0 305 (305)599 1,521 (922)0 **DEDUCTIONS FROM REVENUE** 57,137 327,163 241,293 67,158 (10,021)253,207 (73,956)**NET OPERATING REVENUE** 72,720 84,453 (11,733) 396,524 411,332 (14,808) 308,746 SALARIES AND WAGES 98,634 101,302 (2,668)480,203 493,442 (13,239)420,226 **EMPLOYEE BENEFITS** 31,222 33,400 (2,178)160,960 165,263 (4,302)146,608 PROFESSIONAL FEES 0 0 0 0 0 0 **SUPPLIES** 11,370 11,742 (372)50,310 58,331 (8,022)61,579 UTILITIES 2,329 2,499 (170)11,650 12,497 (848)10,845 **PURCHASED SERVICES** 10,659 13,752 (3,093)52,363 68,754 (16,391)65,423 **CEUCC SUBSIDY EXPENSE** 0 0 0 0 0 0 **DEPRECIATION** 11,888 13,196 (1,308)57,911 65,984 (8,073)57,199 **INSURANCE** 794 649 145 3,824 3,251 572 2,970 LICENSES AND TAXES 1,358 1,250 108 6,107 6,250 4,869 (143)INTEREST EXPENSE 0 0 0 0 0 0 0 TRAVEL AND EDUCATION 2,893 (2,886)9,167 14,469 (5,302)5,666 OTHER DIRECT EXPENSES 0 57 (57)1,130 285 845 570 **EXPENSES** 168,260 180,740 888,527 775,955 (12,480)833,624 (54,903)**OPERATING INCOME (LOSS)** (95,540)(96,287)747 (437,101)(477, 195)40,095 (467,209)TAX LEVY INCOME 63,303 62,947 356 316,017 314,731 1,286 297,327 NON-OPERATING BOND ISSUE CO 0 0 0 0 0 0 0 **NET INCOME (LOSS)** (32,237)(33,340)1,103 (121,084)(162,464)41,380 (169,882)

Kittitas County Hospital Dist 2 Statement of Revenue and Expense

Г		Current Month			Year to Date		Prior
_	Actual	Budget	Variance	Actual	Budget	Variance	YTD
INTEREST INCOME	309	100	209	1,341	500	841	32,013
RENTAL INCOME	23,719	23,719	(0)	118,594	118,593	1	116,195
OTHER OPERATING REVENUE	0	0	0	0	0	0	18,493
AMBULANCE REVENUE	0	0	0	0	0	0	0
TOTAL REVENUE	24,028	23,819	209	119,935	119,093	841	166,701
	,-	-,-		7,5	,		
CONTRACTUAL ADJUSTMENTS	0	0	0	0	0	0	0
BAD DEBT	0	0	0	0	0	0	0
CHARITY CARE	0	0	0	0	0	0	0
DEDUCTIONS FROM REVENUE	0	0	0	0	0	0	0
NET OPERATING REVENUE	24,028	23,819	209	119,935	119,093	841	166,701
SALARIES AND WAGES	256	623	(367)	219	3,117	(2,898)	2,816
EMPLOYEE BENEFITS	20	48	(28)	17	236	(219)	220
PROFESSIONAL FEES	7,000	1,265	5,735	12,536	6,323	6,213	20,131
SUPPLIES	0	3	(3)	25	15	10	29
UTILITIES	166	153	13	703	766	(63)	607
PURCHASED SERVICES	8,238	8,848	(610)	51,707	49,041	2,666	40,962
CEUCC SUBSIDY EXPENSE	15,935	15,935	(0)	79,673	79,670	3	78,111
DEPRECIATION	13,977	14,234	(257)	68,083	71,174	(3,091)	68,534
INSURANCE	2,458	1,868	590	12,480	9,334	3,145	7,503
LICENSES AND TAXES	0	0	0	0	0	0	0
INTEREST EXPENSE	10,809	10,809	0	54,047	54,049	(2)	58,044
TRAVEL AND EDUCATION	0	16	(16)	0	82	(82)	162
OTHER DIRECT EXPENSES EXPENSES	38 58,898	760 54,562	(722) 4,336	3,785 283,273	3,803 277,610	(18) 5,663	3,184 280,302
EXI ENGES	00,000	04,002	4,000	200,210	277,010	0,000	200,002
OPERATING INCOME (LOSS)	(34,870)	(30,743)	(4,127)	(163,338)	(158,517)	(4,822)	(113,601)
TAX LEVY INCOME	69,118	67,291	1,827	344,135	336,453	7,682	318,061
NON-OPERATING BOND ISSUE C	0	0	0	0	0	0	0
NET INCOME (LOSS)	34,248	36,548	(2,300)	180,796	177,936	2,860	204,460
DAYS CASH ON HAND	833.0						
AR DAYS	78.6						
CURRENT RATIO	12.20						
COMMITTED CAPITAL FUNDS:							
AMBULANCE GARAGE	4,140,307						
TOTAL COMMITTED FUNDS	4.140.307						
PROJECTS IN PROGRESS	1,165,633						
COMMITTED FUNDS BALANCE	2,974,674						
TW CLARK TOTAL CONTRACT	2,589,000						
TOTAL PAID	611,912						
TW CLARK BALANCE	1,977,088						
DAYS CASH AFTER COMMITTED	184						

Kittitas County Hospital Dist 2

Balance Sheet

	Year to Date	Prior Year End	<u>Change</u>
CASH	3,810,951	2,393,387	1,417,563
ACCOUNTS RECEIVABLE	144,472	230,191	(85,719)
TAXES RECEIVABLE	856,062	40,657	815,405
PREPAIDS	25,250	13,862	11,388
INVESTMENTS	1,499,825	3,073,167	(1,573,343)
CURRENT ASSETS	6,336,559	5,751,265	585,294
LAND	843,524	843,524	0
PROPERTY, PLANT, & EQUIPMENT	7,728,375	7,549,598	178,777
ACCUMULATED DEPRECIATION	(3,674,497)	(3,548,504)	(125,993)
NON CURRENT ASSETS	4,897,402	4,844,618	52,784
NET PENSION ASSET	528,878	528,878	0
DEFERRED OUTFLOWS	70,990	70,990	0
ASSETS	11,833,829	11,195,751	638,078
ACCOUNTS PAYABLE	29,351	123,734	(94,383)
INTEREST PAYABLE	(1,181)	11,080	(12,261)
ACCRUED PAYROLL	27,487	32,979	(5,492)
ACCRUED BENEFITS	105,842	76,606	29,236
CEUCC SUBSIDY PAYABLE	79,673	187,466	(107,793)
CURRENT PORTION REVENUE BOND - LTGO	288,551	288,551	0
CURRENT LIABILITIES	529,723	720,416	(190,693)
LONG TERM REVENUE BOND - LTGO	3,478,841	3,622,073	(143,232)
NET PENSION LIABILITY	13,772	13,772	0
DEFERRED INFLOWS - PENSION	630,310	630,310	0
DEFERRED INFLOWS - LEVY	912,290	(1)	912,291
NONCURRENT LIABILITIES	5,035,212	4,266,154	769,059
LIABILITIES	5,564,935	4,986,570	578,365
NET INCOME (LOSS)	59,712	(0)	59,712
UNRESTRICTED FUND BALANCE	6,209,181	6,209,181	0
FUND BALANCE	6,268,894	6,209,181	59,712
TOTAL LIABILITIES AND NET POSITION	11,833,829	11,195,751	638,078

Kittitas County Hospital Dist 2

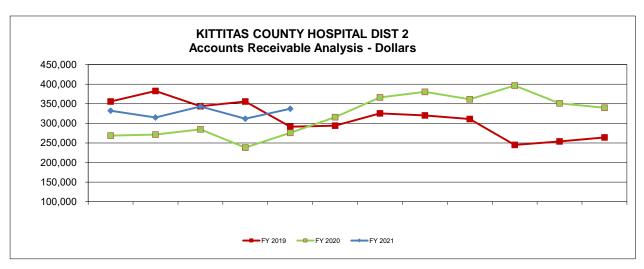
Statement of Cash Flows

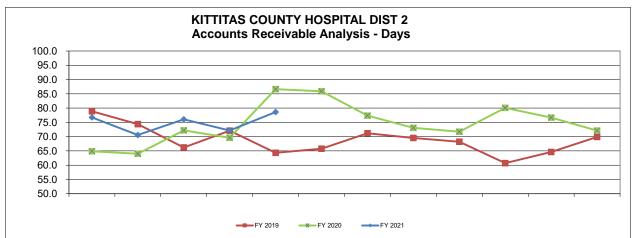
	CASH
NET BOOK INCOME	<u>CASH</u> 59,712
	,
ADD BACK NON-CASH EXPENSE	407.000
DEPRECIATION NET CASH FROM OPERATIONS	125,993
NET CASH FROM OPERATIONS	185,706
CHANGE IN CURRENT ASSETS	
PATIENT ACCOUNTS AND OTHER RECEIVABLES	85,719
PROPERTY TAX RECEIVABLE	(815,405)
PREPAID EXPENSE	(11,388)
TOTAL CHANGE IN CURRENT ASSETS	(741,074)
PURCHASE OF PROPERTY, PLANT & EQUIPMENT	(178,777)
NET PENSION ASSET	0
DEFERRED OUTFLOWS	0
INCREASE IN INVESTMENTS	1,573,343
PROCEEDS FROM SALE/MATURITY OF INVESTMENTS	
TOTAL CHANGE IN ASSETS	653,492
	653,492
CHANGES IN CURRENT LIABILITIES	
CHANGES IN CURRENT LIABILITIES ACCOUNTS PAYABLE	(94,383)
CHANGES IN CURRENT LIABILITIES ACCOUNTS PAYABLE INTEREST PAYABLE	(94,383) (12,261)
CHANGES IN CURRENT LIABILITIES ACCOUNTS PAYABLE INTEREST PAYABLE ACCRUED PAYROLL	(94,383) (12,261) (5,492)
CHANGES IN CURRENT LIABILITIES ACCOUNTS PAYABLE INTEREST PAYABLE ACCRUED PAYROLL ACCRUED BENEFITS	(94,383) (12,261) (5,492) 29,236
CHANGES IN CURRENT LIABILITIES ACCOUNTS PAYABLE INTEREST PAYABLE ACCRUED PAYROLL ACCRUED BENEFITS CEUCC SUBSIDY PAYABLE	(94,383) (12,261) (5,492) 29,236 (107,793)
CHANGES IN CURRENT LIABILITIES ACCOUNTS PAYABLE INTEREST PAYABLE ACCRUED PAYROLL ACCRUED BENEFITS	(94,383) (12,261) (5,492) 29,236
CHANGES IN CURRENT LIABILITIES ACCOUNTS PAYABLE INTEREST PAYABLE ACCRUED PAYROLL ACCRUED BENEFITS CEUCC SUBSIDY PAYABLE	(94,383) (12,261) (5,492) 29,236 (107,793)
CHANGES IN CURRENT LIABILITIES ACCOUNTS PAYABLE INTEREST PAYABLE ACCRUED PAYROLL ACCRUED BENEFITS CEUCC SUBSIDY PAYABLE TOTAL CHANGE CURRENT LIABILITIES PRINCIPLE PAYMENT ON REVENUE BOND NET PENSION LIABILITY	(94,383) (12,261) (5,492) 29,236 (107,793) (190,693) (143,232) 0
CHANGES IN CURRENT LIABILITIES ACCOUNTS PAYABLE INTEREST PAYABLE ACCRUED PAYROLL ACCRUED BENEFITS CEUCC SUBSIDY PAYABLE TOTAL CHANGE CURRENT LIABILITIES PRINCIPLE PAYMENT ON REVENUE BOND	(94,383) (12,261) (5,492) 29,236 (107,793) (190,693)
CHANGES IN CURRENT LIABILITIES ACCOUNTS PAYABLE INTEREST PAYABLE ACCRUED PAYROLL ACCRUED BENEFITS CEUCC SUBSIDY PAYABLE TOTAL CHANGE CURRENT LIABILITIES PRINCIPLE PAYMENT ON REVENUE BOND NET PENSION LIABILITY	(94,383) (12,261) (5,492) 29,236 (107,793) (190,693) (143,232) 0
CHANGES IN CURRENT LIABILITIES ACCOUNTS PAYABLE INTEREST PAYABLE ACCRUED PAYROLL ACCRUED BENEFITS CEUCC SUBSIDY PAYABLE TOTAL CHANGE CURRENT LIABILITIES PRINCIPLE PAYMENT ON REVENUE BOND NET PENSION LIABILITY DEFERRED INFLOWS OF RESOURCES	(94,383) (12,261) (5,492) 29,236 (107,793) (190,693) (143,232) 0 912,291
CHANGES IN CURRENT LIABILITIES ACCOUNTS PAYABLE INTEREST PAYABLE ACCRUED PAYROLL ACCRUED BENEFITS CEUCC SUBSIDY PAYABLE TOTAL CHANGE CURRENT LIABILITIES PRINCIPLE PAYMENT ON REVENUE BOND NET PENSION LIABILITY DEFERRED INFLOWS OF RESOURCES NET CHANGE IN CASH	(94,383) (12,261) (5,492) 29,236 (107,793) (190,693) (143,232) 0 912,291



KITTITAS COUNTY HOSPITAL DIST 2 Accounts Receivable Analysis

	May-21	Apr-21	Mar-21	Feb-21	Jan-21	Dec-20	Nov-20	Oct-20	Sep-20	Aug-20	Jul-20	Jun-20
SYS DESIGN EMS												
A/R Dollars	337,280	311,819	\$ 342,977	\$ 314,937	332,284	339,877	350,930	396,435	361,527	380,287	366,072	315,687
A/R Days	78.6	72.2	76.1	70.6	76.7	72.1	76.7	80.1	71.7	73.1	77.4	85.9







KITTITAS COUNTY HOSPITAL DIST 2

BOARD MEETING MAY 2021 ACTIVITY

ACCOUNTS PAYABLE WARRANTS/ EFT	S TO BE APPROVED		CI	HECK DATE:
# 1 WARRANT NUMBERS:	12105-12128	NET AMOUNT:	49,838.86	3-May-21
# 2 WARRANT NUMBERS:	12129-12161	NET AMOUNT:	444,903.57	17-May-21
# 2 WARRANT NUMBERS: (VOID)	12134	NET AMOUNT:	(5,869.60)	17-May-21
# 3 WARRANT NUMBERS:	12162-12171	NET AMOUNT:	150,586.56	28-May-21
			639,459.39	
PAYROLL WARRANTS / EFTS TO BE AF	PPROVED			
PPE 05-08-2021		NET AMOUNT:	29,827.83	14-May-21
PPE 05-22-2021		NET AMOUNT:	29,265.71	28-May-21
			59,093.54	
TOTAL NET WARRANTS & EFT'S			698,552.93	



Account Class	Check No Vendor	Amount
Balance Sheet	12112 DEPARTMENT OF RETIREMENT SYSTEMS	3,635.46
	12116 KITTCOM	12,087.14
	12126 AFLAC	740.27
	12127 DEPARTMENT OF LABOR & INDUSTRIES	3,287.39
	12128 EMPLOYMENT SECURITY DEPARTMENT	909.87
	12134 DEPARTMENT OF RETIREMENT SYSTEMS	3,486.05
	12134 DEPARTMENT OF RETIREMENT SYSTEMS	(3,486.05)
	12135 DEPARTMENT OF RETIREMENT SYSTEMS	259.31
	12136 DIMARTINO ASSOCIATES	108.36
	12144 KDA ARCHITECTURE INC	4,785.00
	12147 KITTITAS VALLEY HEALTHCARE	187,466.00
	12159 DEPARTMENT OF RETIREMENT SYSTEMS	3,486.05
	12160 CASHMERE VALLEY BANK	66,307.60
	12160 CASHMERE VALLEY BANK	95,936.45
	12160 CASHMERE VALLEY BANK	47,295.95
	12161 KITTITAS COUNTY AUDITOR	192.50
	12162 AUTOMATED CONTROLS	4,379.40
	12165 DIMARTINO ASSOCIATES	108.36
	12169 TW CLARK CONSTRUCTION, LLC	123,736.71
Employee Benefits	12111 DEPARTMENT OF RETIREMENT SYSTEMS	25.00
	12112 DEPARTMENT OF RETIREMENT SYSTEMS	2,679.20
	12125 VIMLY BENEFIT SOLUTIONS	19,132.61
	12134 DEPARTMENT OF RETIREMENT SYSTEMS	2,383.55
	12134 DEPARTMENT OF RETIREMENT SYSTEMS	(2,383.55)
	12157 VIMLY BENEFIT SOLUTIONS	900.00
	12159 DEPARTMENT OF RETIREMENT SYSTEMS	2,383.71
	12170 VIMLY BENEFIT SOLUTIONS	19,132.61
Professional Fees	12137 DINGUS ZARECOR & ASSOC PLLC	7,000.00
Supplies	12105 CARDINAL HEALTH 112, LLC	160.97
	12105 CARDINAL HEALTH 112, LLC	44.44
	12115 JAMES OIL CO., INC.	430.82
	12118 KITTITAS VALLEY HEALTHCARE	102.00
	12119 LIFE ASSIST, INC.	840.77
	12123 OXARC INC	304.51
	12129 AMAZON	165.42
	12139 GALLS, LLC	47.52
	12139 GALLS, LLC	116.57
	12143 JAMES OIL CO., INC.	521.40
	12146 KITTITAS VALLEY HEALTHCARE	378.83
	12146 KITTITAS VALLEY HEALTHCARE	42.44
	12146 KITTITAS VALLEY HEALTHCARE	1,029.70
	12148 LIFE ASSIST, INC.	289.00

	12148 LIFE ASSIST, INC.	723.60
	12148 LIFE ASSIST, INC.	246.23
	12148 LIFE ASSIST, INC.	288.36
	12148 LIFE ASSIST, INC.	248.40
	12151 OXARC INC	213.11
	12151 OXARC INC	255.31
	12151 OXARC INC	132.86
	12154 STATE DEPARTMENT OF TRANSPORTATION	1,966.09
	12163 CARDINAL HEALTH 112, LLC	232.71
	12166 JAMES OIL CO., INC.	568.03
Utilities	12120 MCI	38.21
	12106 CITY OF CLE ELUM	110.01
	12106 CITY OF CLE ELUM	167.41
	12106 CITY OF CLE ELUM	513.84
	12124 PUGET SOUND ENERGY	274.13
	12124 PUGET SOUND ENERGY	126.56
	12124 PUGET SOUND ENERGY	191.05
	12124 PUGET SOUND ENERGY	11.08
	12131 CENTURYLINK	127.06
	12132 CITY OF CLE ELUM	509.01
	12132 CITY OF CLE ELUM	175.58
	12132 CITY OF CLE ELUM	110.01
	12138 DISH NETWORK	155.79
	12141 INLAND NETWORKS	91.76
	12141 INLAND NETWORKS	150.00
	12152 PUGET SOUND ENERGY	31.40
	12152 PUGET SOUND ENERGY	220.96
	12152 PUGET SOUND ENERGY	88.99
	12152 PUGET SOUND ENERGY	122.17
	12152 PUGET SOUND ENERGY	11.08
	12156 VERIZON	570.56
	12167 MCI	39.31
Purchased Services	12114 JACKSON HORSLEY	400.00
	12109 DALE SCOTT OLANDER	31.36
	12121 MICROSOFT	15.12
	12121 MICROSOFT	445.50
	12122 NORTHERN KITTITAS CO TRIBUNE	216.00
	12122 NORTHERN KITTITAS CO TRIBUNE	216.00
	12122 NORTHERN KITTITAS CO TRIBUNE	216.00
	12129 AMAZON	36.17
	12129 AMAZON	25.42
	12129 AMAZON	74.65
	12129 AMAZON	99.83
	12130 BRAUN NW INC	102.60
	12133 CLE ELUM HARDWARE & RENTAL	35.66
	12145 KITTITAS COUNTY FIRE DISTRICT #7	600.00
	12145 KITTITAS COUNTY FIRE DISTRICT #7	200.00
	12146 KITTITAS VALLEY HEALTHCARE	4,282.01
	12146 KITTITAS VALLEY HEALTHCARE	5,078.50

	12150 NORTHWEST FABRICATIONS LLC	162.00
	12150 NORTHWEST FABRICATIONS LLC	162.00
	12150 NORTHWEST FABRICATIONS LLC	162.00
	12153 SETH MOTORS	107.68
	12155 SYSTEMS DESIGN	1,399.75
	12158 WILLETTES SHELL SERVICE	430.11
	12168 MICROSOFT	15.12
	12168 MICROSOFT	445.50
	12171 YAKIMA ADJUSTMENT SERVICE INC	468.63
Licenses & Taxes	12113 DEPARTMENT OF REVENUE-EXCISE	1,260.47
	12164 DEPARTMENT OF REVENUE-EXCISE	1,460.18
Travel & Education	12107 COLE GRAVEL	144.00
	12117 KITTITAS COUNTY EMS & TRAUMA CARE COUNCIL	159.00
	12140 GOOD TO GO	7.45
Other Direct Expenses	12108 DAILY RECORD	36.67
	12110 DEPARTMENT OF HEALTH	560.00
	12122 NORTHERN KITTITAS CO TRIBUNE	38.00
	12122 NORTHERN KITTITAS CO TRIBUNE	288.00
	12142 ISPYFIRE, INC.	540.00
	12149 NORTHERN KITTITAS CO TRIBUNE	216.00
		639,459.39

Station 99 report to Hospital District #2 Board of Commissioners June 2021

Construction Restart:

The Project is approx. 8 days behind due to an RFI for hydronic piping installation solution. This RFI held up the slab pour.

Framing and trusses are going up.


Architect, Randy, city reps and engineers met on 6/17 to discuss options for city water line that is in swale for Davis St. drainage. They came up with 2 options to reroute water line around swale. Moving or changing swale was discussed and not a viable solution. City interprets this as owner cost.

CCD2 was issued allowing TW Clark to shop for wood building materials and purchase at best pricing. Current quotes are only good for one day due to market fluctuations. This was approved at the owner construction meeting on 4/30. Final price increase for CCD2 came in at \$79,304.56. No other increases have been presented.


PSE utility easement has been finalized.

Still awaiting final design drawings from Comtech for station alerting system so we can price out install.

Respectfully submitted by Ron Urlacher, Chief of Facilities



20% Volume Discount



As a man, there are several times in your life when routine appointments with your health care provider help ensure that you are maintaining good health. Here's an overview of those routine appointments, by life decade:

20s

Every year – a physical exam, blood pressure analysis, blood test & urine analysis, rectal exam, STD testing, self-performed testicular exam

Every 5 years – TB skin test

Every 10 years – Tetanus booster

30s

Every year – a physical exam, blood pressure analysis, blood test & urine analysis, rectal exam, STD testing, self-performed testicular exam, electrocardiogram (EKG) for heart abnormalities Every 5 years – TB skin test

Every 10 years – Tetanus booster

40s

Every year – a physical exam, blood pressure analysis, blood test & urine analysis, rectal exam, STD testing, self-performed testicular exam, EKG for heart abnormalities, prostate specific antigen (PSA) screening, hemoccult test

Every 5 years – TB skin test

Every 10 years – Tetanus booster with physician's discretion – chest x-ray, testosterone screening

50s

Every year – a physical exam, blood pressure analysis, blood test & urine analysis, rectal exam, STD testing, self-performed testicular exam, EKG for heart abnormalities, PSA screening, hemoccult test

Every 5 years – TB skin test

Every 10 years – Tetanus booster with physician's discretion – chest x-ray, testosterone screening, bone density screening

Source: menshealthnetwork.org. Talk to your healthcare provider about routine care.

June is International Men's Health Month



What's needed to decrease stroke deaths?

RISK FACTORS FOR STROKE

Knowing and managing your risks for stroke are key.



HIGH BLOOD PRESSURE a leading cause of STROKE



TOBACCO USE



DIABETES





Learn more at cdc.gov/stroke

Recognize the signs of stroke **F.A.S.T.**



Smile. Does one side droop?



Raise your arms.

Does one arm drift downwards?



Repeat a simple sentence. Are the words slurred?



Call 911 immediately if any of these symptoms are present.

Learning the signs of a stroke can HELP SAVE LIVES

Stroke Systems of Care




treatment.

KVH participates in the Washington State Emergency Cardiac and Stroke System. As a Level II Stroke Center, KVH is committed to saving lives and reducing disability for stroke patients.

pre-hospital

are on the way.

notification that they



STROKE SYSTEMS OF CARE

depend on coordinated partnerships among health systems and professionals, smooth transitions from one care setting to the next, data-driven quality improvement programs that provide the best care to every patient every time, consistent hospital discharge processes with all of the patient's healthcare professionals, and continued actions that improve patient care and save lives.



Welcome to Kittitas County! Our urgent care center is staffed by experienced, licensed clinicians. Services for your non-emergency medical needs are available without an appointment.



KVH Urgent Care - Cle Elum

509.674.6944

- Fever, earache, sore throat
- Flu-like symptoms, colds
- Vomiting, nausea, diarrhea
- Simple or suspected bone fractures, strains, and sprains
- Cuts that may need stitches, other simple wounds
- Rashes, minor allergic reactions
- Painful or burning urination
- Non-severe asthma attacks

214 W. 1st Street, Cle Elum

903

Exit 84 East

90

Exit 84 West

KVH Hospital is a critical-access hospital and a Level IV trauma facility. The Emergency Department is staffed 24/7 by an ER physician. Learn more about Kittitas Valley Healthcare at kvhealthcare.org.



KVH Hospital 509.962.9841

The Emergency Department at KVH Hospital offers a full complement of emergency patient services, which includes **Ouchless ER** for pediatric patients.

KVH Hospital also offers inpatient and outpatient surgical services; critical care; a family birthing center; cardiopulmonary services; and lab, imaging, and pharmacy services.

603 S. Chestnut Street, Ellensburg





family medicine physical therapy women's health orthopedics



KVH Family Medicine - Cle Elum

509.674.5331

kvhealthcare.org

